SIEMENS



Data sheet 3RW4457-2BC44



SIRIUS soft starter Values at 400 V, 40 °C standard: 880 A, 500 kW Inside-delta: 1524 A, 900 kW 200-460 V AC, 230 V AC spring-type terminals !!! Phased-out product !!! Successor is SIRIUS 3RW5, Preferred successor type is >>3RW5556-2HA14<<

General technical data		
product brand name		SIRIUS
product feature		
 integrated bypass contact system 		Yes
• thyristors		Yes
product function		
 intrinsic device protection 		Yes
 motor overload protection 		Yes
 evaluation of thermistor motor protection 		Yes
 external reset 		Yes
 adjustable current limitation 		Yes
inside-delta circuit		Yes
product component motor brake output		Yes
insulation voltage rated value	V	690
degree of pollution		3, acc. to IEC 60947-4-2
reference code according to EN 61346-2		Q
reference code according to DIN 40719 extended according to IEC 204-2 according to IEC 750		G
Power Electronics		
product designation		Soft starter
operational current		
 at 40 °C rated value 	Α	880
 at 50 °C rated value 	Α	780
at 60 °C rated value	Α	693
operational current for 3-phase motors at inside-delta circuit		
 at 40 °C rated value 	Α	1 524
• at 50 °C rated value	А	1 351
at 60 °C rated value	А	1 200
yielded mechanical performance for 3-phase motors		
• at 230 V		
 at standard circuit at 40 °C rated value 	kW	250
 — at inside-delta circuit at 40 °C rated value 	kW	500
• at 400 V		
 at standard circuit at 40 °C rated value 	kW	500
— at inside-delta circuit at 40 °C rated value	kW	900
yielded mechanical performance [hp] for 3-phase AC motor at 200/208 V at standard circuit at 50 °C rated value	hp	250
operating frequency rated value	Hz	50 60

	_	
relative negative tolerance of the operating frequency	%	-10 diantadana
relative positive tolerance of the operating frequency	%	odientudong
operating voltage at standard circuit rated value	V	
relative negative tolerance of the operating voltage at standard circuit	%	-15
relative positive tolerance of the operating voltage at standard circuit	%	10
operating voltage at inside-delta circuit rated value	V	200 460
relative negative tolerance of the operating voltage at inside-delta circuit	%	-15
relative positive tolerance of the operating voltage at inside-delta circuit	%	10
minimum load [%]	%	8
adjustable motor current for motor overload protection minimum rated value	Α	176
continuous operating current [% of le] at 40 °C	%	115
power loss [W] at operational current at 40 °C during	W	250
operation typical	_	
Control circuit/ Control		40
type of voltage of the control supply voltage		AC
control supply voltage frequency 1 rated value	- Hz Hz	50 60
control supply voltage frequency 2 rated value		-10
relative negative tolerance of the control supply voltage frequency		
relative positive tolerance of the control supply voltage frequency	%	10
control supply voltage 1 at AC		
 at 50 Hz rated value 	V	230
at 60 Hz rated value	V	230
relative negative tolerance of the control supply voltage at AC at 50 Hz	%	-15
relative positive tolerance of the control supply voltage at AC at 50 Hz	%	10
relative negative tolerance of the control supply voltage at AC at 60 Hz	%	-15
relative positive tolerance of the control supply voltage at AC at 60 Hz	%	10
display version for fault signal		Display
Mechanical data		<u>, </u>
width	mm	510
height	mm	640
depth	mm	290
fastening method		screw fixing
mounting position		with vertical mounting surface +/-90° rotatable, with vertical mounting surface +/- 22.5° tiltable to the front and back
required spacing with side-by-side mounting		
• upwards	mm	100
at the side	mm	5
• downwards	mm	75
wire length maximum	m	500
number of poles for main current circuit		3
Connections/ Terminals		
type of electrical connection		
for main current circuit		busbar connection
for auxiliary and control circuit		spring-loaded terminals
number of NC contacts for auxiliary contacts		0
number of NO contacts for auxiliary contacts		3
number of CO contacts for auxiliary contacts		1
type of connectable conductor cross-sections for DIN cable lug for main contacts		
• finely stranded		50 240 mm²
• stranded		70 240 mm²

	_		
type of connectable conductor cross-sections for auxiliary contacts		troib (co	որոնիլը
• solid		2x (0 5 mm²	luuviiy
finely stranded with core end processing		2x (0.2 5 mr /²)	U
type of connectable conductor cross-sections at AWG cables			
 for main contacts 		2/0 500 kcmil	
 for auxiliary contacts 		2x (24 16)	
Ambient conditions			
installation altitude at height above sea level	m	5 000	
environmental category			
 during transport according to IEC 60721 		2K2, 2C1, 2S1, 2M2 (max. fall height	0.3 m)
 during storage according to IEC 60721 		1K6 (only occasional condensation), 1S2 (sand must not get inside the dev	
 during operation according to IEC 60721 		3K6 (no formation of ice, no condensamist), 3S2 (sand must not get into the	//
ambient temperature			
 during operation 	°C	60	
 during storage 	°C	-25 +80	
derating temperature	°C	40	
protection class IP on the front according to IEC 60529		IP00	
Certificates/ approvals			
General Product Approval			EMC





Confirmation







Declaration of Conformity	Test Certificates	Marine / Shipping	other
---------------------------	-------------------	-------------------	-------



Special Test Certificate







Confirmation

UL/CSA ratings				
yielded mechanical performance [hp] for 3-phase AC motor				
• at 200/208 V				
 at inside-delta circuit at 50 °C rated value 	hp	450		
• at 220/230 V				
 at standard circuit at 50 °C rated value 	hp	300		
 at inside-delta circuit at 50 °C rated value 	hp	600		
• at 460/480 V				
 at standard circuit at 50 °C rated value 	hp	700		
 at inside-delta circuit at 50 °C rated value 	hp	1 200		
contact rating of auxiliary contacts according to UL		B300 / R300		
Further information				

Simulation Tool for Soft Starters (STS)

https://support.industry.siemens.com/cs/ww/en/view/101494917

Information- and Downloadcenter (Catalogs, Brochures,...)

https://www.siemens.com/ic10

Industry Mall (Online ordering system)

https://mall.industry.siemens.com/mall/en/en/Catalog/product?mlfb=3RW4457-2BC44

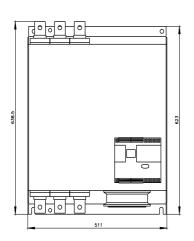
Cax online generator

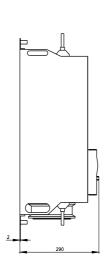
http://support.automation.siemens.com/WW/CAXorder/default.aspx?lang=en&mlfb=3RW4457-2BC44

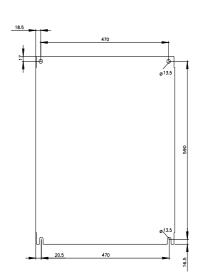
Service&Support (Manuals, Certificates, Characteristics, FAQs,...)

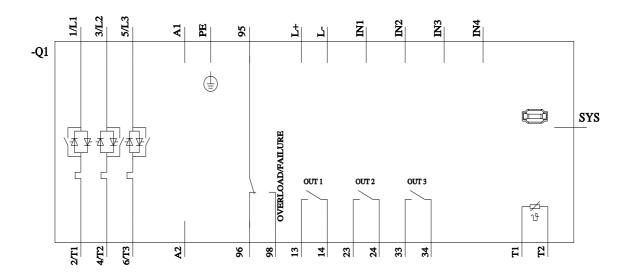
https://support.industry.siemens.com/cs/ww/en/ps/3RW4457-2BC44











last modified: 1/16/2022 🖸

Hotline: 0909000786 - lam@dientudong.com

