## **SIEMENS**



Data sheet 3RW4445-6BC35



SIRIUS soft starter Values at 575 V, 50 °C standard: 280 A, 250 hp Inside-delta: 485 A, 500 hp 400-600 V AC, 115 V AC Screw terminals !!! Phased-out product !!! Successor is SIRIUS 3RW5, Preferred successor type is >>3RW5545-6HA16<<

General technical data			
product brand name		SIRIUS	
product feature			
<ul> <li>integrated bypass contact system</li> </ul>		Yes	
• thyristors		Yes	
product function			
<ul> <li>intrinsic device protection</li> </ul>		Yes	
<ul> <li>motor overload protection</li> </ul>		Yes	
<ul> <li>evaluation of thermistor motor protection</li> </ul>		Yes	
<ul> <li>external reset</li> </ul>		Yes	
<ul> <li>adjustable current limitation</li> </ul>		Yes	
inside-delta circuit		Yes	
product component motor brake output		Yes	
insulation voltage rated value	V	690	
degree of pollution		3, acc. to IEC 60947-4-2	
reference code according to EN 61346-2		Q	
reference code according to DIN 40719 extended according to IEC 204-2 according to IEC 750		G	
Power Electronics			
product designation		Soft starter	
operational current			
<ul> <li>at 40 °C rated value</li> </ul>	Α	313	
<ul> <li>at 50 °C rated value</li> </ul>	Α	280	
at 60 °C rated value	Α	250	
operational current for 3-phase motors at inside-delta circuit			
<ul> <li>at 40 °C rated value</li> </ul>	Α	542	
• at 50 °C rated value	Α	485	
at 60 °C rated value	Α	433	
yielded mechanical performance for 3-phase motors			
• at 400 V			
<ul> <li>— at standard circuit at 40 °C rated value</li> </ul>	kW	160	
<ul> <li>— at inside-delta circuit at 40 °C rated value</li> </ul>	kW	315	
● at 500 V			
<ul> <li>— at standard circuit at 40 °C rated value</li> </ul>	kW	200	
— at inside-delta circuit at 40 °C rated value	kW	355	
operating frequency rated value	Hz	50 60	
relative negative tolerance of the operating frequency	%	-10	
relative positive tolerance of the operating frequency	%	10	
operating voltage at standard circuit rated value	V	400 600	

relative negative tolerance of the operating voltage at standard circuit	%	odientudong
relative positive tolerance of the operating voltage at standard circuit	%	10 Jule Ittuuvity
operating voltage at inside-delta circuit rated value	V	400 600
relative negative tolerance of the operating voltage at inside-delta circuit	%	-15
relative positive tolerance of the operating voltage at inside-delta circuit	%	10
minimum load [%]	%	8
adjustable motor current for motor overload protection minimum rated value	А	62
continuous operating current [% of le] at 40 °C	%	115
power loss [W] at operational current at 40 °C during operation typical	W	145
Control circuit/ Control		
type of voltage of the control supply voltage		AC
control supply voltage frequency 1 rated value	Hz	50
control supply voltage frequency 2 rated value	- Hz	60
relative negative tolerance of the control supply voltage frequency	%	-10
relative positive tolerance of the control supply voltage frequency	%	10
control supply voltage 1 at AC		
<ul> <li>at 50 Hz rated value</li> </ul>	V	115
<ul> <li>at 60 Hz rated value</li> </ul>	V	115
relative negative tolerance of the control supply voltage at AC at 50 Hz	%	-15
relative positive tolerance of the control supply voltage at AC at 50 Hz	%	10
relative negative tolerance of the control supply voltage at AC at 60 Hz	%	-15
relative positive tolerance of the control supply voltage at AC at 60 Hz	<u>%</u> 	10
display version for fault signal		Display
Mechanical data		
width	mm	210
height	mm	230
depth	mm	298
fastening method		screw fixing
mounting position		with vertical mounting surface +/-90° rotatable, with vertical mounting surface +/- 22.5° tiltable to the front and back
required spacing with side-by-side mounting		
• upwards	mm	100
• at the side	mm	5
downwards	mm	75
wire length maximum	m	500
number of poles for main current circuit		3
Connections/ Terminals		
type of electrical connection		
for main current circuit		busbar connection
for auxiliary and control circuit		screw-type terminals
number of NC contacts for auxiliary contacts		0
number of NO contacts for auxiliary contacts		3
number of CO contacts for auxiliary contacts		1
type of connectable conductor cross-sections for main contacts for box terminal using the front clamping point		
<ul> <li>finely stranded with core end processing</li> </ul>		70 240 mm²
<ul> <li>finely stranded without core end processing</li> <li>stranded</li> </ul>		70 240 mm <sup>2</sup> 95 300 mm <sup>2</sup>
type of connectable conductor cross-sections for		55 500 Hilli
main contacts for box terminal using the back		

clamping point		dientudena
<ul> <li>finely stranded with core end processing</li> </ul>		120 m² dientudong
<ul> <li>finely stranded without core end processing</li> </ul>		$120.1$ $m^2$ unoncurrent
stranded		120 2 m <sup>2</sup>
type of connectable conductor cross-sections for main contacts for box terminal using both clamping points		
<ul> <li>finely stranded with core end processing</li> </ul>		min. 2x 50 mm², max. 2x 185 mm²
<ul> <li>finely stranded without core end processing</li> </ul>		min. 2x 50 mm², max. 2x 185 mm²
• stranded		max. 2x 70 mm², max. 2x 240 mm²
type of connectable conductor cross-sections at AWG cables for main contacts for box terminal		
<ul> <li>using the back clamping point</li> </ul>		250 500 kcmil
<ul> <li>using the front clamping point</li> </ul>		3/0 600 kcmil
using both clamping points		min. 2x 2/0, max. 2x 500 kcmil
type of connectable conductor cross-sections for DIN cable lug for main contacts		
<ul><li>finely stranded</li></ul>		50 240 mm²
• stranded		70 240 mm²
type of connectable conductor cross-sections for auxiliary contacts		
• solid		2x (0.5 2.5 mm²)
<ul> <li>finely stranded with core end processing</li> </ul>		2x (0.5 1.5 mm²)
type of connectable conductor cross-sections at AWG cables		
<ul> <li>for main contacts</li> </ul>		2/0 500 kcmil
<ul> <li>for auxiliary contacts</li> </ul>		2x (20 14)
<ul> <li>for auxiliary contacts finely stranded with core end processing</li> </ul>		2x (20 16)
Ambient conditions		
installation altitude at height above sea level	m	5 000
environmental category		
<ul> <li>during transport according to IEC 60721</li> </ul>		2K2, 2C1, 2S1, 2M2 (max. fall height 0.3 m)
<ul> <li>during storage according to IEC 60721</li> </ul>		1K6 (only occasional condensation), 1C2 (no salt mist), 1S2 (sand must not get inside the devices), 1M4
during operation according to IEC 60721		3K6 (no formation of ice, no condensation), 3C3 (no salt mist), 3S2 (sand must not get into the devices), 3M6
ambient temperature		
<ul> <li>during operation</li> </ul>	°C	60
during storage	°C	-25 +80
derating temperature	°C	40
protection class IP on the front according to IEC 60529		IP00; IP20 with box terminal/cover
touch protection on the front according to IEC 60529		finger-safe, for vertical contact from the front with box terminal/cover

Certificates/ approvals

**General Product Approval** 

EMC



Confirmation









Declaration of Conformity

**Test Certificates** 

Marine / Shipping



Special Test Certificate

Type Test Certificates/Test Report







Marine / Shipping

other







Confirmation

UL/CSA ratings		
yielded mechanical performance [hp] for 3-phase AC motor		
• at 460/480 V		
<ul> <li>at standard circuit at 50 °C rated value</li> </ul>	hp	200
<ul> <li>at inside-delta circuit at 50 °C rated value</li> </ul>	hp	400
• at 575/600 V		
<ul> <li>at standard circuit at 50 °C rated value</li> </ul>	hp	250
<ul> <li>at inside-delta circuit at 50 °C rated value</li> </ul>	hp	500
contact rating of auxiliary contacts according to UL		B300 / R300

## **Further information**

Simulation Tool for Soft Starters (STS)

https://support.industry.siemens.com/cs/ww/en/view/101494917

Information- and Downloadcenter (Catalogs, Brochures,...)

https://www.siemens.com/ic10

Industry Mall (Online ordering system)

https://mall.industry.siemens.com/mall/en/en/Catalog/product?mlfb=3RW4445-6BC35

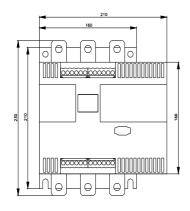
Cax online generator

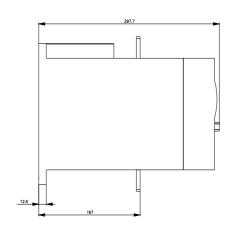
http://support.automation.siemens.com/WW/CAXorder/default.aspx?lang=en&mlfb=3RW4445-6BC35

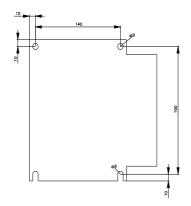
Service&Support (Manuals, Certificates, Characteristics, FAQs,...)

https://support.industry.siemens.com/cs/ww/en/ps/3RW4445-6BC35

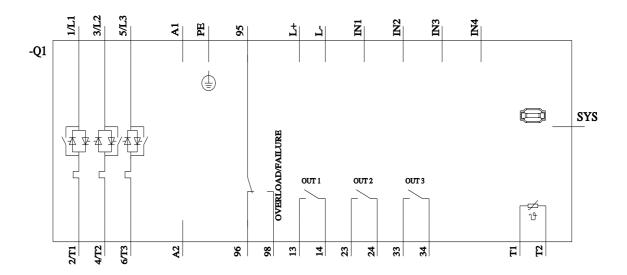
Image database (product images, 2D dimension drawings, 3D models, device circuit diagrams, EPLAN macros, ...) <a href="http://www.automation.siemens.com/bilddb/cax\_de.aspx?mlfb=3RW4445-6BC35&lang=en">http://www.automation.siemens.com/bilddb/cax\_de.aspx?mlfb=3RW4445-6BC35&lang=en</a>











last modified: 1/16/2022 🖸