SIEMENS



Data sheet 3RW4435-6BC45



SIRIUS soft starter Values at 500 V, 40 °C standard: 134 A, 90 kW Inside-delta: 232 A, 160 kW 400-600 V AC, 230 V AC Screw terminals !!! Phased-out product !!! Successor is SIRIUS 3RW5, Preferred successor type is >>3RW5535-6HA16<<

General technical data			
product brand name		SIRIUS	
product feature			
 integrated bypass contact system 		Yes	
thyristors		Yes	
product function			
 intrinsic device protection 		Yes	
 motor overload protection 		Yes	
 evaluation of thermistor motor protection 		Yes	
 external reset 		Yes	
 adjustable current limitation 		Yes	
inside-delta circuit		Yes	
product component motor brake output		Yes	
insulation voltage rated value	V	690	
degree of pollution		3, acc. to IEC 60947-4-2	
reference code according to EN 61346-2		Q	
reference code according to DIN 40719 extended according to IEC 204-2 according to IEC 750		G	
Power Electronics			
product designation		Soft starter	
operational current			
at 40 °C rated value	Α	134	
 at 50 °C rated value 	Α	117	
• at 60 °C rated value	Α	100	
operational current for 3-phase motors at inside-delta circuit			
at 40 °C rated value	Α	232	
at 50 °C rated value	Α	203	
• at 60 °C rated value	Α	173	
yielded mechanical performance for 3-phase motors			
● at 400 V			
 at standard circuit at 40 °C rated value 	kW	75	
— at inside-delta circuit at 40 °C rated value	kW	132	
• at 500 V			
 at standard circuit at 40 °C rated value 	kW	90	
— at inside-delta circuit at 40 °C rated value	kW	160	
operating frequency rated value	Hz	50 60	
relative negative tolerance of the operating frequency	%	-10	
relative positive tolerance of the operating frequency	%	10	
operating voltage at standard circuit rated value	V	400 600	

relative negative tolerance of the operating voltage at standard circuit	%	-15
		objection (10 pt) dientudong
relative positive tolerance of the operating voltage at standard circuit	%	10 Jule Hullony
operating voltage at inside-delta circuit rated value	V	400 600
relative negative tolerance of the operating voltage at inside-delta circuit	%	-15
relative positive tolerance of the operating voltage at inside-delta circuit	%	10
minimum load [%]	%	8
adjustable motor current for motor overload protection minimum rated value	А	26
continuous operating current [% of le] at 40 °C	%	115
power loss [W] at operational current at 40 °C during operation typical	W	76
Control circuit/ Control		
type of voltage of the control supply voltage		AC
control supply voltage frequency 1 rated value	Hz	50
control supply voltage frequency 2 rated value	Hz	60
relative negative tolerance of the control supply voltage frequency	%	-10
relative positive tolerance of the control supply voltage frequency	%	10
control supply voltage 1 at AC		
 at 50 Hz rated value 	V	230
 at 60 Hz rated value 	V	230
relative negative tolerance of the control supply voltage at AC at 50 Hz	%	-15
relative positive tolerance of the control supply voltage at AC at 50 Hz	%	10
relative negative tolerance of the control supply voltage at AC at 60 Hz	%	-15
relative positive tolerance of the control supply voltage at AC at 60 Hz	%	10
display version for fault signal		Display
Mechanical data	_	
width	mm	170
height	mm	200
depth	mm	270
fastening method		screw fixing
mounting position		with vertical mounting surface +/-90° rotatable, with vertical mounting surface +/- 22.5° tiltable to the front and back
required spacing with side-by-side mounting		
• upwards	mm	100
• at the side	mm	5
downwards	mm	75
wire length maximum	m	500
number of poles for main current circuit		3
Connections/ Terminals		
type of electrical connection		
for main current circuit		busbar connection
for auxiliary and control circuit		screw-type terminals
number of NC contacts for auxiliary contacts		0
number of NO contacts for auxiliary contacts		3
number of CO contacts for auxiliary contacts		1
type of connectable conductor cross-sections for main contacts for box terminal using the front clamping point		
 finely stranded with core end processing 		16 70 mm²
		16 70 mm²
 finely stranded without core end processing 		10 70 11111
finely stranded without core end processingstranded		16 70 mm²

clamping point		711 1 1
finely stranded with core end processing		16 Anni Adionfudona
finely stranded without core end processing		16 dientudong
• stranded		16 70
type of connectable conductor cross-sections for main contacts for box terminal using both clamping points		
 finely stranded with core end processing 		max. 1x 50 mm², 1x 70 mm²
 finely stranded without core end processing 		max. 1x 50 mm², 1x 70 mm²
stranded		max. 2x 70 mm²
type of connectable conductor cross-sections at AWG cables for main contacts for box terminal		
 using the back clamping point 		6 2/0
 using the front clamping point 		6 2/0
 using both clamping points 		max. 2x 1/0
type of connectable conductor cross-sections for DIN cable lug for main contacts		
finely stranded		16 95 mm²
• stranded		25 120 mm²
type of connectable conductor cross-sections for auxiliary contacts		
• solid		2x (0.5 2.5 mm²)
 finely stranded with core end processing 		2x (0.5 1.5 mm²)
type of connectable conductor cross-sections at AWG cables		
 for main contacts 		4 250 kcmil
 for auxiliary contacts 		2x (20 14)
 for auxiliary contacts finely stranded with core end processing 		2x (20 16)
Ambient conditions		
installation altitude at height above sea level	m	5 000
environmental category		
 during transport according to IEC 60721 		2K2, 2C1, 2S1, 2M2 (max. fall height 0.3 m)
 during storage according to IEC 60721 		1K6 (only occasional condensation), 1C2 (no salt mist), 1S2 (sand must not get inside the devices), 1M4
 during operation according to IEC 60721 		3K6 (no formation of ice, no condensation), 3C3 (no salt mist), 3S2 (sand must not get into the devices), 3M6
ambient temperature		
 during operation 	°C	60
during storage	°C	-25 +80
derating temperature	°C	40
protection class IP on the front according to IEC 60529		IP00; IP20 with box terminal/cover
touch protection on the front according to IEC 60529		finger-safe, for vertical contact from the front with box terminal/cover

Certificates/ approvals

General Product Approval

EMC



Confirmation









Declaration of Conformity

Test Certificates

Marine / Shipping



Special Test Certificate

Type Test Certificates/Test Report







Marine / Shipping

other







Confirmation

UL/CSA ratings				
yielded mechanical performance [hp] for 3-phase AC motor				
• at 460/480 V				
 at standard circuit at 50 °C rated value 	hp	75		
 at inside-delta circuit at 50 °C rated value 	hp	150		
● at 575/600 V				
 at standard circuit at 50 °C rated value 	hp	100		
 at inside-delta circuit at 50 °C rated value 	hp	200		
contact rating of auxiliary contacts according to UL		B300 / R300		

Further information

Simulation Tool for Soft Starters (STS)

https://support.industry.siemens.com/cs/ww/en/view/101494917

Information- and Downloadcenter (Catalogs, Brochures,...)

https://www.siemens.com/ic10

Industry Mall (Online ordering system)

https://mall.industry.siemens.com/mall/en/en/Catalog/product?mlfb=3RW4435-6BC45

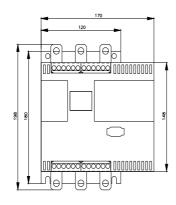
Cax online generator

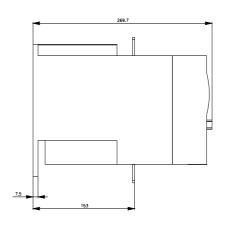
http://support.automation.siemens.com/WW/CAXorder/default.aspx?lang=en&mlfb=3RW4435-6BC45

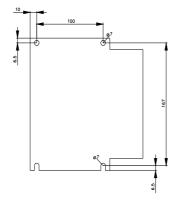
Service&Support (Manuals, Certificates, Characteristics, FAQs,...)

https://support.industry.siemens.com/cs/ww/en/ps/3RW4435-6BC45

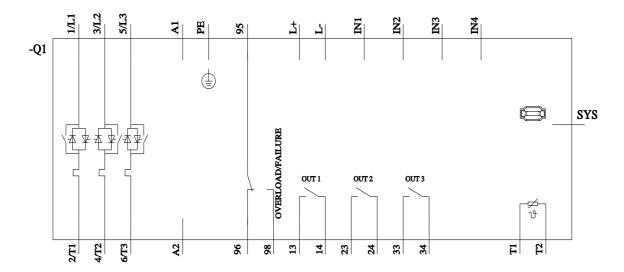
Image database (product images, 2D dimension drawings, 3D models, device circuit diagrams, EPLAN macros, ...) http://www.automation.siemens.com/bilddb/cax_de.aspx?mlfb=3RW4435-6BC45&lang=en











last modified: 1/16/2022 🖸